## Understanding weaknesses within Internet Explorer's Isolated Heap and MemoryProtection

In the summer of 2014, Microsoft silently introduced two new exploit mitigations into their browser with the goal of disrupting the threat landscape. These mitigations increase the complexity of successfully exploiting a use-after-free vulnerability. June's patch (MS14-035) introduced a separate heap, called Isolated Heap, which handles most of the DOM and supporting objects. July's patch (MS14-037) introduced a new strategy for freeing memory on the heap called MemoryProtection. This paper covers the evolution of the Isolated Heap and MemoryProtection mitigations, examines how they operate, and studies their weaknesses.



### Abdul-Aziz Hariri

Security Researcher Zero Day Initiative HP Security Research

#### Simon Zuckerbraun

Security Researcher Zero Day Initiative HP Security Research

#### **Brian Gorenc**

Manager, Vulnerability Research Zero Day Initiative HP Security Research

### **Overview**

Use-after-frees (UAF) are the vulnerability class du jour for exploit authors targeting Microsoft Internet Explorer over the last several years. And why not? Failed reference counting within the browser and the evolution of document object model-based (DOM) fuzzers facilitated the increased discovery of this issue. Since the beginning of 2014, Microsoft has corrected hundreds of vulnerabilities within their flagship browser with a majority of these issues being use-after-free conditions. To make matters worse, exploit authors can use certain UAF vulnerabilities not only to achieve arbitrary code execution, but also to bypass exploit mitigations like Data Execution Prevention (DEP) and Address Space Layout Randomization (ASLR).

However, Microsoft is not taking this assault on their software lying down. In the summer of 2014, Microsoft silently introduced two new exploit mitigations into their browser to increase the complexity of successfully exploiting a use-after-free vulnerability. June's patch (MS14-035) introduced a separate heap, called Isolated Heap, which handles most of the DOM and supporting objects. July's patch (MS14-037) introduced a new strategy for freeing memory on the heap called MemoryProtection. In August and September, Microsoft made some minor updates to both of the defenses to increase coverage and improve performance. These mitigations had an immediate impact on the use-after-free landscape. Researchers were left wondering what techniques would be killed in the next patch release.

This paper covers the evolution of the Isolated Heap and MemoryProtection mitigations, examines how they operate, and studies their weaknesses. It outlines techniques and steps an attacker must take to attack these mitigations to gain code execution on use-after-free vulnerabilities. It describes how an attacker can use MemoryProtection as an oracle to determine the address at which a module will be loaded to bypass ASLR. Finally, additional recommended defenses are laid out to further harden Internet Explorer from these new attack vectors.

### **MemoryProtection**

MemoryProtection is a UAF mitigation, first introduced in MS14-037 (July 2014). This mitigation operates by preventing memory blocks from being deallocated as long as they are being referenced directly on the stack. The August 2014 patch took this one step further and additionally checks for pointers residing in processor registers in addition to the stack. MemoryProtection operates by substituting a new function - **ProtectedFree** - that is called in place of HeapFree. Instead of calling HeapFree on the block to be freed, **ProtectedFree** adds the block to a per-thread list of blocks waiting to be freed (the "wait list"). Each entry on the wait list is a descriptor for a memory block recording the block's base address, its size, and whether the block is on the Isolated Heap or the regular process heap. At the time **ProtectedFree** adds the block to the wait list, **ProtectedFree** also overwrites the contents of the memory block with zeroes. As long as the block remains on the wait list, it will remain filled with zeroes.

In order to allow blocks to eventually become deallocated, ProtectedFree performs periodic reclamation of the blocks on the wait list. It is very important to note that the reclamation always occurs *before* the new block is added to the wait list. Generally, reclamation is performed only after new blocks having a total aggregate size of 100,000 bytes have been added to the wait list. The flowchart shows the behavior of ProtectedFree after the September 2014 patch. As shown in the flowchart, ProtectedFree will perform a reclamation sweep before the 100,000-byte threshold

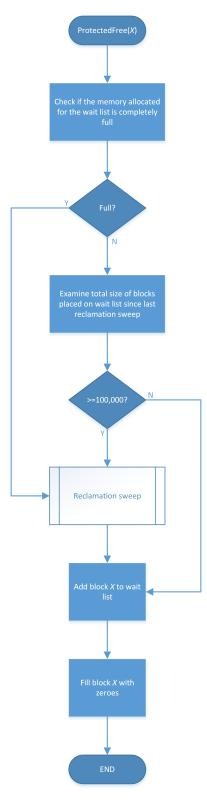


Figure 1 MemoryProtection Flow Chart

is reached if it finds that the buffer allocated to store the wait list data is already full. Since the buffer is initially created large enough to hold 4096 entries (and is grown as necessary but is never shrunk), this condition will only come into play if the wait list contains a very large number of blocks. In practice, the techniques described below can be used easily to keep the wait list short, so we will focus only on the effects of the 100,000-byte threshold.

Reclamation consists of traversing the blocks on the wait list and deallocating all blocks not currently being referenced on the current thread's stack, nor in the current thread's processor registers. A "reference" consists of any pointer value which points either to the beginning of the block or to any memory location falling within the block's address range. In addition, an unconditional reclamation step is performed periodically. This occurs each time Internet Explorer's wndProc is entered to service a message for the thread's main window.<sup>1</sup> At that time, the entire wait list is emptied and all waiting blocks are returned to the heap manager. The function performing this action is MemoryProtection::CMemoryProtector::ReclaimMemoryWithoutProtection.

For efficiency, the wait list is rearranged in certain ways while performing reclamation sweeps. Therefore blocks are not necessarily freed in order of increasing address, nor are they always freed in the same order in which they are placed on the wait list.

This mitigation is highly effective against any UAF in which a pointer to the freed block remains on the stack (and/or in registers) for the entire period of time from the free until the erroneous reuse. MemoryProtection then guarantees that the block will remain on the wait list for the entire time period until reuse, and will remain filled with zeroes. This leaves an attacker with no means to control the contents of the freed block before it is reused.

MemoryProtection will also disrupt the exploitation of other UAFs not falling into the above category. In this case the mitigation is not absolute; we can break down the challenges that MemoryProtection presents to the attacker as follows:

1. Deallocation Delay

Whereas, before MemoryProtection, a memory block would have been deallocated immediately via a call to HeapFree, MemoryProtection delays the deallocation until the reclamation sweep is performed.

2. Non-determinism due to "stack junk"

A block will sometimes unexpectedly survive a sweep because the stack happened to contain a value that equates to a pointer into the block. This value may be a non-pointer that happens by chance to match the block's address, or it might be a stale pointer that is left over in a "junk" stack region (a stack buffer that has been allocated but not cleared of its former contents). Although it is a low-probability event for this to affect the particular block involved in our UAF, this somewhat non-deterministic behavior of MemoryProtection exacerbates the next challenges in this list.

3. Greater complexity in determining the deallocation time

MemoryProtection performs a reclamation sweep when the wait list has grown to a size of 100,000 bytes waiting to be freed. This may not happen until there are a very large number of blocks on the wait list, so predicting when the sweep will occur is not straightforward.

4. More complex heap manager behavior at deallocation time

<sup>&</sup>lt;sup>1</sup> A later patch rendered this non-functional, and it has remained this way through the current writing in June 2015.

Before MemoryProtection, an attacker could trigger the deallocation of the desired object (generally via some form of script action), and this would result in a call to HeapFree for that object and sometimes a few others (all depending upon what script action is performed in that particular case). With MemoryProtection, when the block is deallocated, that deallocation takes place together with the deallocation of all the other blocks on the wait list that are ready for deallocation – potentially many. Furthermore, due to reordering of the wait list, it is generally impossible to predict the order in which HeapFree is called on those blocks. In this regard, the non-determinism described above in item 2 is also relevant. The net result is that, at the time of deallocation, heap blocks may coalesce in a way that is challenging for the attacker to predict.

None of the above challenges is insurmountable. Following are techniques an attacker may use to minimize the effect of MemoryProtection on UAF exploit reliability - in those cases in which MemoryProtection does not provide complete mitigation.

#### **Elementary techniques**

The most elementary technique for forcing MemoryProtection to deallocate our desired block is to apply some memory pressure. This can be done using a generic type of memory pressuring loop often used in exploits for purposes such as forcing garbage collection. By allocating and then freeing 100,000 bytes worth of objects (plus one additional object after this limit is reached), the attacker can ensure that MemoryProtection performs a reclamation sweep.

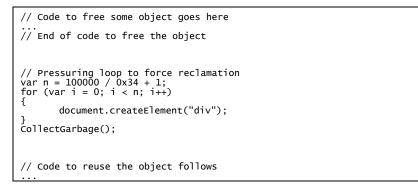


Figure 2 Pressuring code example

This technique is a rather blunt instrument. It solves the problem of the delayed deallocation (item 1 above), but doesn't help much with the others. Together with our desired object many other objects are deallocated both before and after in an unpredictable pattern. This complex and non-deterministic behavior leads to less reliability when attempting to exercise control over the contents of the freed memory.

There is a second elementary technique that, when available, is generally superior to the memory pressure technique. Recall that MemoryProtection performs an unconditional reclamation sweep when wndProc is entered to service a message for the thread's main window. If we interrupt our exploit code with a delay that is long enough to ensure a new call to wndProc, then MemoryProtection will deallocate all the blocks on the wait list, even though the wait list has not grown to a large size. It is sometimes also possible to place a delay before we free our object, to ensure that the wait list is relatively clear of extraneous objects. This technique is not compatible with all vulnerabilities because stopping and resuming execution at a later time may have other effects that interfere with the ability to trigger the vulnerability.

```
function step1() {
    // Setup code goes here
    // End of setup code
    // Delay the next step so WndProc will re-enter,
    // Clearing the wait list
    window.setTimeout(step2, 3000);
}
function step2() {
    // Code to free some object goes here
    // End of code to free the object
    // Delay the next step so WndProc will re-enter,
    // Clearing the wait list and deallocating our
    // object
    window.setTimeout(step3, 3000);
}
function step3() {
    // Code to reuse the object follows
    ...
}
```

Figure 3 Code for delaying until winProc-based Reclamation

When available, this is a fairly clean solution that largely minimizes the number of extraneous objects deallocated together with our desired object. Yet there is still a drawback to this technique. Delaying execution by using setTimeout creates an opportunity for additional unpredictable code paths to execute on the current thread. This can result in unwanted and unpredictable modifications to the heap layout. For maximum exploit reliability, the code path should remain as tightly constrained as possible. Referring back to our list of challenges posed by MemoryProtection, in this case we have successfully addressed problems 1 through 3, but problem 4 (lack of stable heap state) still presents a difficulty.

#### **Advanced techniques**

Before one can proceed, it is important to review a key fact mentioned earlier. When **ProtectedFree** executes, it first checks the size of the wait list and performs a reclamation sweep if appropriate. Only afterwards does it add the current block to the wait list. Hence, when **ProtectedFree** is called to free a block at address *A*, the block at address *A* will definitely not be reclaimed during that call to **ProtectedFree**. On the contrary, upon return from **ProtectedFree**, the block at address *A* will always be on the wait list. Another key fact about MemoryProtection is that there is exactly one wait list maintained per thread. Even though some objects are allocated on the Isolated Heap and others are allocated on the regular process heap, both types of objects coexist within a single wait list.

With these pieces of knowledge in hand, we can build a strategy for stabilizing the state of the current thread's wait list. Our goal will be to construct a sequence of script actions that will reliably bring the wait list into some known state. Once we perform those steps, we can plan each of the remaining steps of exploitation with confidence that we know the state of the wait list at each step.

To begin, suppose that we cause the allocation of a heap-based buffer of 100,000 bytes or more, and then cause that buffer to be freed. Upon completion of the call to **ProtectedFree** for that buffer, we are assured that the buffer is present on the wait list. In this way, we are assured that the total size of the wait list is at least 100,000.

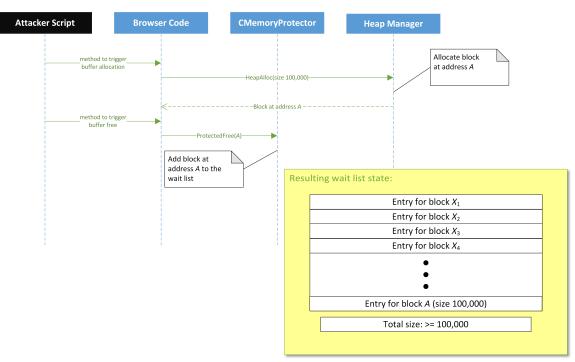


Figure 4 Sequence diagram to fill wait list

For our next step we will allocate and free a heap-based buffer with some custom size s of our choosing. When MSHTML calls **ProtectedFree** to free this buffer, **ProtectedFree** will begin by detecting that the total size of the blocks on the wait list is at least 100,000, and will perform a reclamation sweep. After this sweep it will place our newly freed buffer on the wait list.

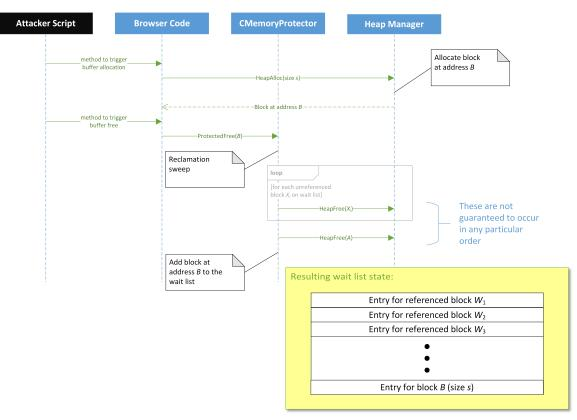


Figure 5 Sequence diagram for reclamation sweep and block add to wait list

It is possible that some of the *X<sub>i</sub>* blocks will survive the reclamation sweep. Those are the blocks that are referenced by stack frames higher up on the stack. In Fig. 5 we refer to these blocks as *W*<sub>1</sub>, *W*<sub>2</sub>, *W*<sub>3</sub>, ... We can safely assume that their total size is much less than 100,000 bytes. For any given attack scenario, their total size will fall within a predictable range, which can easily be determined experimentally. Furthermore, whatever their exact number and size, the fact that they are referenced higher up on the stack virtually guarantees that they will remain on the wait list for the remainder of the steps below, and **HeapFree** will not be called on those blocks. Since we can tell via experimentation the approximate total size of the blocks *W<sub>i</sub>*, we can choose the size *s* appropriately so that the wait list at this stage has any desired total approximate size.

At this point we have succeeded in bringing the wait list into an approximately known state. We are now ready to begin performing our desired heap operations for the purpose of exploitation. Suppose we wish to deallocate a block at address *C*. This may be in anticipation of triggering a UAF at that address, or it might be for the purpose of massaging the heap in preparation for a later attack. In either event, to reliably deallocate the block at address *C*, we first trigger a call to **ProtectedFree** for that block, and then allocate and free large buffers in order to force reclamation. The wait list at the time of reclamation may also contain the blocks *W<sub>i</sub>* as above, but, as we have explained, the blocks *W<sub>i</sub>* are extremely unlikely to participate in reclamation. The net effect is that we can perform our deallocation of the block at *C* without the interference of additional calls to HeapFree. While it is true that HeapFree will also be called for the large buffers, those buffers are unlikely to have a disruptive effect on the type of heap manipulation we are aiming for given their large size. In fact, if we so choose, we could make the large buffers 0.5 MB or larger in size; in that case, the large buffers would no longer reside in heap segments at all.

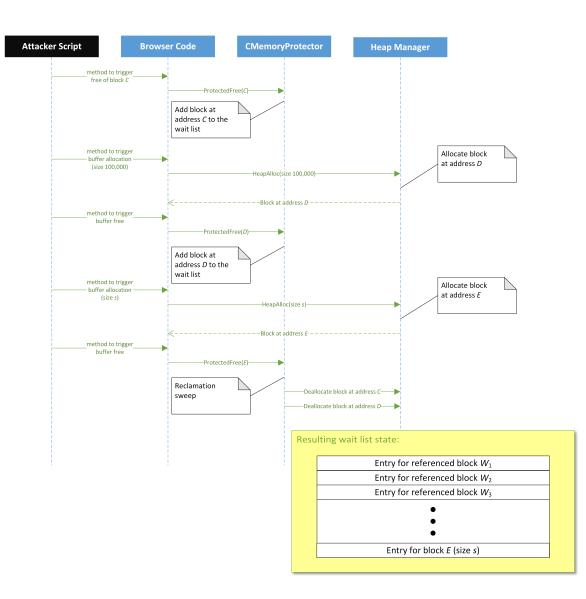


Figure 6 Diagram of strategy for clean deallocation of a block at address C

To put the above strategy into practice we need to identify a method of triggering, via script, the clean allocation and freeing (via **ProtectedFree**) of a buffer of arbitrary size. String buffers that are created and disposed of via sysAllocstring / sysFreeString are not appropriate for use in this regard, because **ProtectedFree** is not called for those buffers. The class cstr defined in MSHTML comes to our aid. cstr performs allocation and freeing of string buffers, and those buffers are freed using **ProtectedFree**. Upon searching MSHTML for code that utilizes **cstr**, we find the method celement::var\_getElementsByClassName. This method can be reached by invoking the DOM method getElementsByClassName on any HTML element. During execution, this method creates a cstr containing the string data that was passed as a parameter to getElementsByClassName, and later deletes that cstr. In this way, with a single call to getElementsByClassName, we accomplish our goal of allocating and freeing a buffer of arbitrary size. Furthermore, this method call does not result in any extraneous heap operations, as long as we first perform a priming procedure. The priming procedure simply makes an advance call to getElementsByClassName, using the exact parameter value we intend to pass later on, and hold on to a reference to

the method's result. This advance call will result in several heap allocations. Then, when we call the method for a second time, the only heap operations that take place are the allocation and freeing (via **ProtectedFree**) of the buffer containing our specified string.

One minor restriction to this technique is that getElementsByClassName will not use a cstr unless the parameter to getElementsByClassName has a string length of at least 0x28 characters. cstr allocates heap memory of sufficient size to hold the characters in the string (two bytes per character, not including null termination) plus 6 additional bytes. Therefore the smallest heap buffer we can allocate using this technique is 0x28\*2+6 bytes or 0x56 bytes. There is no upper limit to the size of the heap buffer we can allocate.

```
var oDiv1 = document.createElement('div');
// Advance call for string1
window.ref1 = oDiv1.getElementsByClassName(string1);
// Advance call for string2
window.ref2 = oDiv1.getElementsByClassName(string2);
// ...
// Allocate/ProtectedFree a buffer with size of string1
oDiv1.getElementsByClassName(string1);
// ...
// Allocate/ProtectedFree a buffer with size of string1
oDiv1.getElementsByClassName(string1);
// ...
// Allocate/ProtectedFree a buffer with size of string1
oDiv1.getElementsByClassName(string1);
// ...
```

Figure 7 Buffer allocation/ProtectedFree code

Using the techniques described, an attacker may arrange any desired pattern of heap allocations and deallocations. The complexity of deallocation behavior due to MemoryProtection has been removed. The attacker can control exactly when each deallocation takes place, and in what order, thus demonstrating we have overcome all four challenges that MemoryProtection offers.

#### **Final notes on MemoryProtection**

The problem of unpredictable ordering of deallocations (item 4) still remains, in certain cases, but to a minor degree. Consider the case of a UAF vulnerability in which the trigger for freeing the object is a script method that also has the effect of freeing many other objects. Those extraneous deallocations may make the attacker's job a bit harder. Before MemoryProtection, though, they would at least occur in a deterministic order. MemoryProtection adds some non-determinism to the order in which those objects are deallocated. Because all those object frees occur within a single script method call, the attacker cannot force a deterministic deallocation order by interposing large buffer allocations/frees as described in the strategy above. This is a remaining challenge posed by MemoryProtection. It may be helpful to place a block of a carefully chosen size on the wait list before invoking the script method that performs the deallocations. The size of this block should be chosen so that the wait list will reach the reclamation threshold soon after the UAF block is freed. In that way, the deallocation of the UAF block will be mixed together with as few other deallocations as possible. The remaining blocks freed will then be placed on the wait list and remain there, perhaps until after the attack is complete. It is notable that this final technique gives the attacker a certain degree of control over memory deallocations that would not have been possible in the absence of MemoryProtection.

#### **Proof of Concept**

A proof-of-concept accompanies this paper, targeting Internet Explorer 11 on Windows 8.1 x64 at the September 2014 patch level. It is recommended to run this proof-of-concept on a machine with 2 GB or more of installed RAM. All heap flags should be in their default (off) state.

This proof of concept demonstrates object control of ZDI-CAN-2433 (MSRC 20043, corrected in MS14-065), which is a use-after-free vulnerability where the object is located on the default process heap and partially protected via MemoryProtection.

### **Isolated Heap**

Isolated heap was introduced in the June patches (MS14-035). Isolated Heap is a heap region created from the following:

xor	eax, eax	
push	eax	; dwMaximumSize
push	eax	; dwInitialSize
push	eax	; flOptions
call	<pre>ds:HeapCreate(x,</pre>	x,x)
mov	_g_hIsolatedHeap	, eax

Figure 8 Code creating Isolated Heap

Isolated heap is used to separate certain types of objects and certain allocations. The significance of isolated heaps from a defensive perspective is that it makes it harder for an attacker to fill a freed object that resides inside the isolate heap region with controlled values. Based on discussions with Microsoft, Isolated Heap is not considered a full exploit mitigation but it does increase the complexity of the exploit development. In a classic scenario where we have a typical UAF of an object that resides in the default process heap, one would usually fill the object with a string in various ways, for example:

Figure 9 Code demonstrating a typical UAF filling the object with a string

Fig. 9 results in allocations being part of the process heap rather than the isolated heap (Fig, 10):

```
Abusing Silent Mitigations
0:011> dd poi(esp+4)
042eb1f8 ccccccc cccccccc cccccccc
042eb208 ccccccc cccccccc cccccccc ccccccc
042eb218 ccccccc cccccccc cccccccc cccccccc
042eb218
042eb228
                CCCCCCC CCCCCCC CCCCCCC CCCCCCC
042eb238
                coccece coccece coccece coccece
042eb248
              CCCCCCCC CCCCCCC CCCCCCCC CCCCCCC
042eb258
042eb268
              ccccccc ccccccc ccccccc 00000000
fba59678 8c000900 0000006c 00000000
0:011> !heap -x 042eb1f8
Entry User Heap
Entry
                                Heap
                                                 Segment
                                                                       Size PrevSize Unused
                                                                                                                 Flags
042eb1e8 042eb1f0 006e0000 04240000
                                                                      66660
                                                                                      50718
                                                                                                            0 free fill user_flag decommitted
0:011> !address 042eb1f8
  ProcessParametrs 006e10c8 in range 006e0000 007df000
Environment 006e05c8 in range 006e0000 007df000
04240000 : 04240000 - 000ff000
                                               00020000 MEM_PRIVATE
00000004 PAGE_READWRITE
00001000 MEM_COMMIT
                                Type
Protect
                                 State
                                Usage
Handle
                                               RegionUsageHeap
                                               006e0000
0:011> dd mshtml!g_hIsolatedheap II
610d2458 050d0000
0:011> dd mshtml!g_hProcessheap II
610b5c58 006e0000
```

Figure 10 Code demonstrating the string as part of the process heap

#### **Type Confusion Bypass Technique**

It's still possible to abuse isolated heaps, though it does not rely on filling the freed objects with strings or controlled values. The implementation currently isolates objects all together in a single isolated region. As the object's type is not checked before access, attackers have the option of filling the freed object with another type of object of their choosing. Overwriting the freed object with an object of a different type will result in a type confusion condition.

This type-confused object can be smaller or larger in size. This fact is significant from an attacker's perspective. It may aid the attacker by allowing them to control certain offsets within the reused object. For example, if the UAF vulnerability dereferences offset **0x30**, then all that's required is replacing the freed object with another object that contains a value at offset **0x30** that can be controlled or influenced by the attacker.

The simplest way would be:

- 1. Trigger freeing condition
- 2. Replace object with different object using heap spray
- 3. Trigger re-use using type-confused object

In Figure 11, the ctableRow object on the left is overwritten with a ctrackElement. It demonstrates that it is possible to allocate smaller objects instead of the original object. Once the object is reused, a type confusion condition will occur and the methods from the ctrackElement object will be used instead of the ctableRow elements.

0:011> dds 057d6760	
057d6760 601dd210 MSHTML!CTableRow::`vftable'	057d6760 60f5802c MSHTML!CTrackElement::`vftable'
057d6764 00000001	057d6764 00000001
057d6768 0000000	057d6768 0000001
057d676c 0000008	057d676c 0000008
057d6770 00000000	057d6770 0000000
057d6774 00000000	057d6774 0000000
057d6778 00000000	057d6778 037223c0
057d677c 0000000	057d677c 0000000
057d6780 00000078	057d6780 00000084
057d6784 01800000	057d6784 00000400
057d6788 00000000	057d6788 00000000
057d678c 0000000	057d678c 0000000
057d6790 049f1920	057d6790 07012a60
057d6794 0000000	057d6794 0000000
057d6798 00000000	057d6798 0000000
057d679c 0000000	057d679c 0000000
057d67a0 0000000	057d67a0 0000000
057d67a4 ffffffff	057d67a4 0000000
057d67a8 0000000	057d67a8 bb3a46a1
057d67ac 00000000	057d67ac 0c00d1ef
057d67b0 0000000	057d67b0 60f5802c MSHTML!CTrackElement::`vftable'
057d67b4 00000000	057d67b4 00000001
057d67b8 b43b47ae	057d67b8 00000001
057d67bc 0000d1e9	057d67bc 0000008
057d67c0 057d00c0	
057d67c4 057d00c0	057d67c4 0000000
057d67c8 0000000	057d67c8 037223f0
057d67cc 0000000	057d67cc 0000000 057d67d0 00000084
057d67d0 0000000	057d67d4 00000400
057d67d4 0000000	05746748 00000000
057d67d8 0000000	057d67dc 0000000
057d67dc 0000000	

Figure 11 Allocation of smaller objects rather than the original object

#### **Aligned Allocations Bypass Technique**

Allocating objects of different sizes instead of the original object can be problematic. The issue will be whether or not there's enough space to allocate (in the case of a larger object). To solve this problem an attacker has to massage the heap in a way that will cause multiple frees, followed by coalescing the freed chunks together to have a single freed chunk that the attacker can allocate inside.

The simplest way would be:

- 1. Trigger freeing condition
- 2. Massage heap forcing multiple frees
- 3. Coalesce heap to create larger freed chunk
- 4. Replace object with different object using heap spray
- 5. Trigger re-use using type-confused object

In Figure 12, the ctableRow object on the left is overwritten with a cDOMTExtNode followed by a ctrackElement. This can be helpful for an attacker, especially if necessary offsets are known.

0:011> dds 05ad6760	
05ad6760 601dd210 MSHTML!CTableRow::`vftable'	05ad6760 601b3e5c MSHTML!CDOMTextNode::`vftable'
05ad6764 00000001	05ad6764 00000001
05ad6768 0000000	05ad6768 0000001
05ad676c 0000008	05ad676c 0000008
05ad6770 0000000	05ad6770 0000000
05ad6774 0000000	05ad6774 0000000
05ad6778 0000000	05ad6778 08602420
05ad677c 00000000	05ad677c 07215c90
05ad6780 00000078	05ad6780 05ad4338
05ad6784 01800000	05ad6784 05ad4338
05ad6788 0000000	05ad6788 0000000
05ad678c 0000000	05ad678c 071ade78
05ad6790 04dcc030	05ad6790 40000000
05ad6794 0000000	05ad6794 0000000
05ad6798 0000000	05ad6798 1512471a
05ad679c 00000000	05ad679c 0c009ca8
05ad67a0 00000000	05ad67a0 60f5802c MSHTML!CTrackElement::`vftable'
05ad67a4 fffffff	05ad67a4 00000001
05ad67a8 0000000	05ad67a8 00000001
05ad67ac 00000000	05ad67ac 0000008
05ad67b0 0000000	05ad67b0 0000000
05ad67b4 0000000	05ad67b4 00000000
05ad67b8 1a134615	05ad67b8 08602450
05ad67bc 00009cac	05ad67bc 0000000
05ad67c0 05ad00c0	05ad67c0 0000084
05ad67c4	05ad67c4 00000400
05ad67c8 0000000	05ad67c8 0000000
05ad67cc 0000000	05ad67cc 0000000
05ad67d0 0000000	05ad67d0 071ade78
05ad67d4 0000000	05ad67d4 0000000
05ad67d8 0000000	05ad67d8 0000000
05ad67dc 0000000	05ad67dc 0000000

Figure 12 Demonstration of object overwrite

As a continuation of the example given above, consider a real UAF vulnerability scenario that dereferences offset 0x30. An attacker would try to fill out the freed object with a CDOMTEXTNODE object. The reasoning is, at offset 0x30, the CDOMTEXTNODE object contains the value 0x40000000. That value may be sprayed and the attacker may control the contents thus controlling the flow of execution.

 eax=00000003
 ebx=05ad478c
 ecx=40000000
 edx=059fad44
 esi=05ad6760
 edi=059fad44

 eip=6036e26e
 esp=059fac30
 ebp=059fac40
 iopl=0
 nv
 up
 eiplnz
 na
 pe
 nc

 cs=001b
 ss=0023
 ds=0023
 fs=003b
 gs=0000
 efl=00010206

 MSHTML!NotifyElement+0xlc1:
 6036e26e
 8b01
 mov
 eax,dword
 ptr
 [ecx]
 ds:0023:40000000=????????

 0:011>
 ub @eip
 mov
 eax,dword
 ptr
 [ecx]
 ds:0023:40000000=????????

 0:011>
 ub @eip
 mov
 eax,dword
 ptr
 [ecx]
 ds:0023:40000000=????????

 0:011>
 ub @eip
 mov
 eax,dword
 ptr
 [ecx]
 ds:0023:40000000=????????

 0:36e25a
 90
 nop
 mov
 eax,dword
 ptr
 [ecx+0Fh],1

 6036e25c
 90
 nop
 MSHTML!CLayoutInfo::SecurityContext:
 6036e25d
 f6410f01
 test
 byte ptr
 [ecx+0Fh],1

 6036e25d
 8b4104
 mov
 eax,dword ptr
 [ecx+4]
 6036e264
 0f85730d0000
 jne
 MSHTML!CLayoutInfo::Se

Figure 13 Offset dereferencing offset 0x30

In this case we had a **CDOMTEXTNODE** filled instead of the original object. Later on the re-use trigger dereferences offset **0x30** in the **CDOMTEXTNODE**, which is **0x40000000**.

#### Misaligned allocations bypass technique

The examples in the previous section rely on spraying an object to fill out the freed object. These methods may not work all the time, especially if the attacker cannot find an object with an offset they can control. For example consider a UAF bug that dereferences offset **0x1c**. From an attacker's perspective this can be problematic as it is likely hard to find an object to spray, with a controllable value at offset **0x1c**.

To solve this problem, an attacker can exploit the fact that objects in the Isolated Heap will not always have the same alignment. For example, if the attacker can influence the heap to coalesce some free chunks in one big chunk, and then spray random objects inside the big free chunk, then they may be able to dereference a pointer from an element that resides within a misaligned object.

For example:

(d44.d94): Access v First chance except: This exception may l eax=000000e3 ebx=000	ions are r be expecte 100000 ecx	eported befo d and handle =00000001 e	ore any e ed. 1x=ffffff	xception h ff esi=02d	- l2aef0 edi	
eip=62cce5cd esp=020 cs=001b ss=0023 ds MSHTML!CTreeSaver::S	s=0023 es	=0023 fs=0				ac pe cy =00010297
62cce5cd 8a430b 1:016> dds edi	mov		ptr [ebx	+0Bh]	ds:0023:	0000000Ъ=??
02d66958 0000000 02d6695c 00000000						
02d66960 00000000 02d66964 00000000						
02d66968 00000000 02d6696c 00000000						
02d66970 00000000 02d66974 00000000						
02d66978 00000000 02d6697c 00000000						
02d66980 0000000 02d66984 00000000						
02d66988 0000000 02d6698c 00000000						
02d66990 0000000 02d66994 00000000						
02d66998 00000000 02d6699c 00000000						
02d669a0 00000000 02d669a4 00000000						
02d669a8 00000000 02d669ac 00000000 02d669b0 0c00000c						
02d669b4 000051bd 02d669b8 02d660a0						
02d669bc 02d60560 02d669c0 0000000						
02d669c4 00000000 02d669c8 00000000						
02d669cc 00000000 02d669d0 00000000						
02d669d4 00000000 1:016> !heap -x edi						
Entry User	Неар	Segment	Size		Unused	Flags
02d668f8 02d66900	02d60000	02460000	118	198	C	) free

Figure 14 Object in freed chunk

Checking where exactly EDI resides:

1:016>	!heap	-p -1	h poi	(msht	ml!g_hiso	latedheap)
	02d66760 MSHTML			[00] ent::`	02d66768 vftable'	00190 - (busy)
	02d668f8	0023	0033	[00]	02d66900	00110 - (free)
*	02d66a10 02d66a38 02d66a68	0006 0006	0081	[00] [00] [00]	02d66a18 02d66a40 02d66a70	00400 - (busy) 00028 - (free) 00028 - (free)

Figure 15 EDI points inside freed chunk

**EDI** is pointing somewhere inside the freed chunk. If the attacker were able to stabilize the heap in a way that would always provide a freed chunk of the same size, they would be able to point **EDI** (in this example) to an offset within a misaligned object. The pointer should then be pointing to an offset the attacker can control.

In the example presented, the following code stabilizes the heap to have a freed chunk of size **0x110** available for an attacker to fill:

Figure 16 Creating freed chunk

Immediately following the freed chunk availability, an attacker may spray objects. The following code sprays cButton and cTrackElement objects:

Figure 17 Spray code

When the spray is done and the re-use is triggered, we will have **EDI** pointing to an offset in the **CBUTTON** object:

```
0:015> r
eax=000000e3 ebx=12c00400 ecx=00000001 edx=ffffffff esi=0253a980 edi=025d6958
eip=52cce5cd esp=0253a790 ebp=0253a7a8 iop1=0 nv up ei ng nz ac pe cy
cs=001b ss=0023 ds=0023 fs=003b gs=0000 ef1=00010297
MSHTMLICTreeSaver::SaveElement+0x139:
62cce5cd 8a430b mov al,byte ptr [ebx+0Bh] ds:0023:12c0040b=7
0:015> dds edi=0x30
025d6928 0000000
025d6928 0000000
025d6934 0000000
025d6934 0000000
025d6938 0000000
  0:015>
                                                                                                                                                                              ds:0023:12c0040b=??
 025d6938
025d693c
025d6940
025d6944
025d6948
025d694c
025d694c
                              00000000
00000000
00000000
67376131
0800f7f5
                              6298a64c MSHTML!CButton::`vftable'
00000001
00000001
  025d6954
025d6958
  025d695c
                               00000008
  025d6960
025d6964
                              039a26e8
00000000
                               04239570
  025d6968
 025d6968
025d696c
025d6970
025d6974
025d6978
025d697c
                              12c00400
00000000
00000000
  02546980
                               00d14a78
  025d6984
                               000000000
                              629bbaa8 MSHTML!CButton::`vftable'
00000000
00000000
  025d698c
  025d6990
025d6994
                              025d6998
025d699c
025d699c
 025d69a0 0000000

025d69a4 0000000

0:015> ub @eip

MSHTML!CTreeGaver::SaveElement+0x116:

62cce5a8 81b8e4010000b0ad0100 cmp dword ptr [eax+1E4h],1ADB0h

62cce5a8 81b8e4010000b0ad0100 cmp dword ptr [eax+1E4h],1ADB0h

62cce5b4 7c71 jl MSHTML!CTreeSaver::SaveElement+0x18f (62cce627)

62cce5bf f6869905000010 test byte ptr [esi+599h],10h

62cce5bf b8e3000000 mov eax,0E3h

62cce5bf b8e3000000 mov eax,0E3h
 62cce5c4 66394720
62cce5c8 745d
62cce5c8 745d
62cce5ca 8b5f1c
0:015> dds edi+1c
025d6974 12c00400
                                                                                                   word ptr [edi+20h],ax
MSHTML!CTreeSaver::SaveElement+0x18f (62cce627)
ebx,dword ptr [edi+1Ch]
                                                                            cmp
                                                                            je
mov
```

Figure 18 Offset in the CButton object

In this case, EDI+0x1c lands at 0x12c00400 in the CButton object. This value can be sprayed easily with attacker controlled data and result in arbitrary code execution.

#### **Proof of Concept**

Two proofs-of-concept accompany this paper to demonstrate that these techniques work generically across the UAF vulnerability class. One targets ZDI-CAN-2545 (corrected in MS14-080) on Internet Explorer 11 running Windows 8.1 x86 at the September 2014 patch level and the other targets ZDI-CAN-2495 (corrected in MS14-052) on Internet Explorer 11 running Windows 8.1 x64 at the August 2014 patch level. It is recommended to run the first proof-of-concept on a machine with 2 cores and 1 GB of installed RAM. It is recommended to run the second proof-of-concept on a machine with 2 cores and 2GB of installed RAM. All heap flags should be in their default (off) state. Both leverage use-after-free vulnerabilities where the object is located on the Isolated Heap and partially protected via MemoryProtection.

Figure 19 Controlled **EIP** using misaligned allocations

### **Abusing MemoryProtection to bypass ASLR**

On 32-bit Internet Explorer, an attacker can use MemoryProtection as an oracle to determine the address at which a module will be loaded.

The starting point for considering such an attack is the realization that when MemoryProtection searches the stack for outstanding pointers, it does not account for the semantics of the stack data it is examining. Instead it reads each DWORD found on the stack and evaluates it as a potential pointer. This fact makes it simple for an attacker to plant chosen integer data on the stack and thereby affect the behavior of MemoryProtection. The resulting behavior of MemoryProtection reveals whether the integer the attacker planted on the stack corresponds to an address of a block on the wait list. This suggests the possibility that we can use MemoryProtection to leak information about heap addresses.

However, at this point we encounter an obstacle. While it is possible for script to affect the behavior of MemoryProtection, there is no apparent way for the behavior of MemoryProtection to affect script. In fact, MemoryProtection returns no information at all to its caller. The interaction between the attacker and MemoryProtection is a one-way street. To proceed, we must find some way for script to acquire information about the behavior of MemoryProtection, closing the feedback loop.

A second problem is that there is no apparent advantage to the attacker from knowing the address of a memory block on which **ProtectedFree** has been called.

We solve both these problems using a memory pressuring technique. Suppose that we consume memory such that large free regions of virtual addresses are in short supply. Then some operations requiring large allocations will fail. Those failures will result in JavaScript exceptions that can be detected by script. This constitutes a side channel through which script can learn about the state of the heap. By observing exactly which operations fail, script can gain knowledge about what heap deallocations have occurred, which in turn reveals information about how MemoryProtection has behaved. This closes the feedback loop, enabling the attacker's script to read back the results of its attempts to influence MemoryProtection.

By operating under a condition of low availability of large free address regions, we also solve the second problem, which is to find some use for knowing the address of a heap block on which **ProtectedFree** has been called. Once we determine this address, we can apply additional pressure to consume all other available large regions, deallocate the block whose address we know, and trigger the loading of a large new module into the process. The module will be forced to load at the address of the block with the known address because there are no other free regions large enough to accommodate the module. At this point we have bypassed ASLR.

The attack involves numerous steps, but in practice it is quite reliable. A summary of the attack is as follows:

- Allocate memory in a pattern so that there are no large regions of free virtual address space except for two "holes". One hole, which we will call *A*, is exactly the size of the module we plan to load. Hole *B* is larger than hole *A*, but less than twice the size of *A*. All other regions of free virtual address space are smaller than *A*. We aim to infer the address of *A*. Hole *A* (and certainly hole *B*) are larger than the MemoryProtection reclamation threshold size of 100,000 bytes. Holes *A* and *B* are not contiguous with each other.
- 2. To consult the oracle to determine if address *X* is within hole *A*, place the integer value *X* on the stack, and perform the following steps while *X* appears on the stack:
  - a. Allocate a buffer larger than A. Hole B will be filled.
  - b. Deallocate the buffer (hole *B*). Hole *B* will be placed on the MemoryProtection wait list.
  - c. Allocate a buffer the size of *A*. Hole *A* will be filled. (Since hole *B* is currently on the wait list, it is unavailable for this allocation.)
  - d. Deallocate the buffer (hole *A*). MemoryProtection will perform reclamation and deallocate hole *B*. Hole *A* will be placed on the MemoryProtection wait list.
  - e. Allocate a buffer larger than *A*. Hole *B* will be filled.
  - f. Deallocate the buffer (hole *B*). MemoryProtection will perform reclamation, and will deallocate hole *A*, but only if *X* does not point anywhere within hole *A*. Hole *B* will be placed on the MemoryProtection wait list.
  - g. Allocate a buffer the size of *A*. This allocation will fail if hole *A* has not been deallocated in step 2f. (Hole *B* is currently unavailable because it is on the wait list.)
- 3. Perform cleanup steps to ensure that both hole *A* and hole *B* are deallocated in preparation for the next trial.
- 4. Repeat steps 2-3 as necessary until the start address of *A* is determined.
- 5. Allocate a buffer larger than *A*. Hole *B* will be filled.
- 6. Load the desired module into memory. It will be forced to load into hole A.

#### **Proof of Concept**

A proof-of-concept accompanies this paper, targeting Internet Explorer 11 on Windows 7 x86 at the September 2014 patch level. It reliably leaks the address of the module MF.dll. It is recommended to run this proof-of-concept on a machine with 2 GB or more of installed RAM. All heap flags should be in their default (off) state.

http://192.168.2.132/ASLR_Bypass.html	,	
address: 14020000		
	Ind 3916 - WinDbgr6.2.9200.16384 X86	
	File Edit View Debug Window Help	
	Command	
	MoLLod:         0.8220000         0333000         C.V.Ladoverseteal:X.USMIdLi           MoLLod:         0.8220000         0330000         C.V.Ladoverseteal:X.USMIdLi           MoLLod:         0.920000         0370000         C.V.Ladoverseteal:X.USMIdLi           MoLLod:         0.920000         0370000         C.V.Ladoversetal:X.USMIdLi           MoLLod:         0.920000         0370000         C.V.Ladoversetal:X.USMIdLi           MoLLod:         0.920000         0340000         C.V.Ladoversetal:X.USMIdLi           MoLLod:         0.920000         0340000         C.V.Ladoversetal:X.USMIdLi           MoLLod:         0.920000         C.V.Ladoversetal:X.USMIdLi           MoLLod:         0.62000         C.V.Ladoversetal:X.USMIdLi           MoLLod:         0.920000         C.V.Ladoversetal:X.USMIdLi           MoLLod:         0.9200000         C.V.Ladoversetal:X.USMIdLi           MoLLod:         0.920000000         C.V.Ladoversetal:X.USMIdLi           MoLLod:         0.920000000         certifical:erroresetal:X.USMIdLi           motor:         0.9200000000         certifical:erroresetal:Wollow:erroresetal:X.USMIdLi           motor:         1.800000000         certifical:erroresetal:Wollow:erroresetal:X.USMIdLi           motor:         1.800000000         certifica:err	
	( m	
	0:023>	
	Disassembly Command	
	Cells	<b>(3)</b> E
	Raw args Func info Source Addrs Headings Nonvolatile regs Frame nums Source args More Less	
	ChildEF Beiddr. Args to Child 1844568 (57720) FoceSet 6000000 0000000 ntilliDegBreakFeint 1844568 (57720) FoceSet 0000000 0446474 (5743 http://begilamoteBreakin+Wic 1844514 (574378) 0000000 7465751 (180600 http://begilamoteBreakin+Wic 184455 000000 7457143 0000000 0000000 ntill_kilserThreadStart+Galb	
	Ln 0, Col 0 Sys 0: <local> Proc 000:14c Thrd 023:128 ASM OI</local>	VR CAPS NUM

#### 👩 💐 🥝 🚞 🍢 🥥 🔮 🔤

- 📕 🎼 🌐 🏷 🛛 4:22 PM

Figure 20 Leaked module load address

#### Exploit

An exploit accompanies this paper, which demonstrates the use of three of the techniques described. The exploit targets ZDI-CAN-2545 on Internet Explorer 11 running Windows 7 x86 at the September 2014 patch level. It first abuses MemoryProtection to leak the base address of MF.dll. After bypassing ASLR, it leverages a use-after-free vulnerability where the object is located on the Isolated Heap and protected via MemoryProtection. After the object control is gained, the exploit uses the base address of the MF.dll to update a ROP chain. Execution is transferred to the ROP chain, which bypasses DEP. Finally, the exploit executes a benign calc shellcode to demonstrate arbitrary code execution. It is recommended to run it on a machine with 2 cores and 4GB of installed RAM. All heap flags should be in their default (off) state.

View Edit	Help						0		
63			0960 0960	0000 47 0000 15	0000		0000		
Hex		Mod	Α	MC	MR	MS	M+ M-		
Dec Oct	(	)	В	+	CE	c	* 1		
🗇 Bin	RoL	RoR	С	7	8	9	/ %		
@ Qword	Or	Xor	D	4	5	6	* 1/x		
Oword Word	Lsh	Rsh	Ε	1	2	3			
🛞 Byte	Not	And	F	0		•	+	J	
									My Internet Explorer
	Intran	iet setti	ngs are f	turned o	off by de	fault.		×	Internet Explorer has stopped working
						Don't sh	now this me	age again Turn on Intranet settings	Windows is checking for a solution to the problem

Figure 21 Successful exploit attempt

### **Recommended defenses**

We recommend the following defenses to further strengthen the Isolated Heap and MemoryProtection mitigations.

#### Additional heap partitioning

Isolated Heap makes an attacker's job much more difficult by making it impossible to allocate a buffer filled with attacker-crafted data in the location of a freed object (for those objects that are allocated on the Isolated Heap). Nonetheless, we have shown that Isolated Heap may be defeated through type confusion, particularly by allocating an object of a different type and with an attacker-controlled alignment. Also, UAFs for objects not on the Isolated Heap remain a problem, and attempting to remedy this by adding more types to the Isolated Heap only exacerbates the first weakness.

In the extreme, it would be possible to completely eliminate UAF type confusion attacks by creating a separate heap for every type of object. This would also make it challenging for an attacker to control alignment, since all objects on a heap would have the same type and hence would all have the same size, leading to a homogenous heap in which there are no variations in alignment. This would be a highly effective defense against UAFs but it remains to be seen if the overhead involved is acceptable.

We believe it is possible to make UAF-based attacks impractical by creating a modest number of heaps and applying a "stretching" strategy, as follows:

Upon startup of each Internet Explorer process, the process creates *n* separate heaps, where *n* might be approximately 32. This yields *n* different heap handles. Next it allocates an array with one entry per heap object type. Each array element has storage for a heap handle. Internet Explorer then iterates over the array, filling each element with a heap handle chosen randomly from among the *n* heap handles created. This completes the startup tasks for the isolated heaps. When performing a heap allocation / free, Internet Explorer retrieves the heap handle from the appropriate index within the array according to the type of object being allocated or deallocated, and uses that handle in the call to HeapAlloc/ProtectedFree. (MemoryProtection would need to be modified to store the heap handle in the wait list together with the block's address.)

When conducting a UAF-based type confusion attack, an attacker needs to choose a new type of object to allocate in place of the original object; this must be chosen carefully so as to result in an exploitable condition such as a dereference of a predictable integer value. The new object type must be one that resides on the same heap as the original object type. It must also be a type the attacker is able to instantiate from script. Since there are now *n* separate heaps, it will be less likely that such a type exists. Furthermore, even when it does exist, an exploit writer cannot rely upon its existence because the random assignment of types to heaps is different with every browser process created.

Suppose the attacker can identify several different types that are appropriate for performing the type confusion attack (leaving aside the consideration of whether they will be located on the correct heap.) Suppose that all those types can be used interchangeably in an attack, so that the attacker can try spraying all of them. Let *t* represent the number of different appropriate types found. The number *t* is likely to be very small (we will discuss this point further on). The probability of a UAF attack succeeding using a single replacement type is (at most) the probability that the replacement type resides on the same type as the original object; this probability is 1/n. The probability of failure is 1 - 1/n. The probability that none of the *t* types

results in a successful attack is  $\left(1 - \frac{1}{n}\right)^t$ . Because Internet Explorer will – by default – automatically retry loading a page up to three times following a crash, the attacker has three chances to conduct a successful attack. The probability that none of these are successful is:

$$\left(\left(1-\frac{1}{n}\right)^t\right)^3 = \left(1-\frac{1}{n}\right)^{3t}.$$

The probability for an attack being successful is then (at most):

$$1 - \left(1 - \frac{1}{n}\right)^{3t}.$$

Plotting this probability (for n = 32):

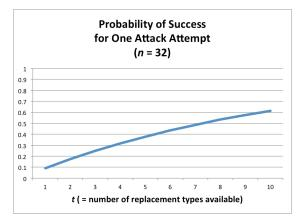


Figure 22 Probability of successful attack

This does not take into account any of the other factors that are likely to further degrade exploit reliability, such as the reliability of spraying and alignment techniques.

As long as *t* is small, exploit reliability is poor. Fielding an unreliable exploit brings risk of discovery of the zero-day vulnerability that the attacker obtained at high cost. When obtaining the vulnerability and fielding the exploit does not make economic or operational sense from the attacker's perspective, the browser may be considered safe from UAF exploitation.

In our experience it is challenging to find appropriate replacement types. For this reason we expect the value of t to be very small. Additionally, the use of larger values of t, even when available, are problematic for the attacker. The more types of objects the attacker sprays, the greater the chance that those objects will interfere in unexpected ways with the precise address alignment necessary for the attack. This is another reason why the plot above overestimates the attacker's chances.

Finally, we recommend that all buffers remain on the regular process heap, and not be placed on any of the randomized isolated heaps described above<sup>1</sup>.

#### Improvements to MemoryProtection

In terms of preventing UAFs of objects having outstanding stack or register references, MemoryProtection is completely effective. We must address its potential for abuse as

<sup>&</sup>lt;sup>1</sup> Aside from weakening security, placing buffers on an isolated heap would be ineffective in isolating them from other heaps. When buffers are deallocated their virtual address ranges are sometimes returned to a MEM\_FREE state. Afterwards, those same addresses can become allocated as part of a different heap, breaking the intended isolation. The same is not true of scalar allocations, whose virtual addresses always remain in a MEM\_COMMIT or MEM\_RESERVE state and continue to belong to the same heap for the remaining lifespan of the process.

a memory address oracle, and also investigate if it can be easily modified to make exploitation more difficult where it does not provide complete mitigation.

As shown in this paper, the ability to place large blocks on the MemoryProtection wait list is quite useful to an attacker in several ways. Opposite this, the benefits to the defender appear doubtful. The vast majority of UAFs that have affected Internet Explorer involve individual (scalar) objects, not arrays or buffers. Therefore, we recommend removing MemoryProtection from variable-size allocations. When freeing an array or buffer, code should call HeapFree and not ProtectedFree. Critically, this removes an attacker's ability to use MemoryProtection as an oracle to determine a virtual address at which a module may later load.

We have also demonstrated that an attacker can gain information about process memory state by watching for JavaScript exceptions resulting from memory allocation failures. The ability to handle such exceptions is also of general use to any attacker who wishes to exploit erroneous browser behavior that occurs under memory pressure. For example, the ASLR Bypass proof-of-concept relies on out-ofmemory exceptions not only as a side channel, but also as a way of determining when it has applied the correct amount of memory pressure for the attack to begin. It may be worth considering making such exceptions fatal to the browser process instead of passing them up to the web page script.

#### **Improvements to ASLR**

The discovery that script running within a browser can create a side channel and reveal secret ASLR information is a matter for concern. To safeguard against this type of attack it may be worth strengthening ASLR for the browser process. We propose a new enhancement to ASLR that can be made available to processes on an opt-in basis via the Image File Execution Options registry key.

With this new option enabled, upon every attempt to load an ASLR-enabled module into the process, the kernel will first check whether sufficient address space exists for there to be at least minimal entropy in the module's load address. If minimal entropy cannot be provided, then the load fails.

Alternatively, if it is desired to implement this mitigation without making changes to the kernel, it could be implemented via a shim. Calls to LoadLibrary could be diverted to shim code that first attempts a virtualAlloc call to allocate a region of addresses large enough to accommodate several different possible load locations for the module. If the allocation fails, the shim code should return an error. Otherwise, it should free the region and proceed with normal LoadLibrary operation.

When implementing this entropy check, care should be taken to avoid a Time-of-Check-Time-of-Use (TOC-TOU) weakness. If not implemented properly it may remain possible for the entropy check to succeed, only to have the attacker reduce available address space before the actual module load occurs. This is of particular concern if the entropy check is implemented in user mode.

### Conclusion

Isolated Heap and MemoryProtection mitigations were introduced to increase the complexity of writing exploits against a large percentage of use-after-free vulnerabilities within Internet Explorer. Microsoft successfully disrupted the threat landscape and vulnerability marketplace by silently introducing these mitigations at a time when a great deal of attention was being paid to their flagship browser. These mitigations eliminate a subset of use-after-free vulnerabilities, but are ineffective or only partially effective in certain situations. The weaknesses documented within this

white paper can be leveraged by adversaries to gain code execution against useafter-frees that are protected using these new mitigations.

In addition to these weaknesses, MemoryProtection significantly weakens one of the browser's strongest mitigations, which is ASLR. Using MemoryProtection as an oracle, it is possible for an attacker to determine the address at which a module will be loaded. This is a key artifact that would normally require an attacker to leverage an information leak vulnerability, but which can now be obtained quite reliably using an attack against MemoryProtection. Further hardening Internet Explorer using the defenses provided can mitigate the attacks laid out in this paper. Use-after-free mitigations are a welcome change for Internet Explorer and we hope our continued partnership with Microsoft will further secure the browser.

Learn more at zerodayinitiative.com hp.com/go/hpsrblog

### Appendix A - MemoryProtection Mitigation Decision Tree

The following decision tree can be used to determine whether MemoryProtection fully mitigates a use-after-free vulnerability.

The block that is freed and erroneously reused will be referred to as Block X. The thread that frees it will be referred to as Thread T. By "free", we mean a call to **ProtectedFree**. By "deallocation", we mean a call to **HeapFree**.

- Could the attacker cause thread T to call GlobalWndProc to service the thread's main window in between the free of Block X and the reuse? If yes, Block X can be deallocated at this time. Consider the earliest time that this is possible and continue with step 3. If no, continue with step 2.
- Does a pointer to Block X (a pointer either to the start of block X or to any address within the range of Block X) exist on the stack of Thread T or in registers of Thread T at all times from the time that Block X is freed until the time it is reused? If yes, STOP. MemoryProtection fully mitigates. Otherwise continue with step 3.
- 3. Could the attacker cause Thread T to perform a call to ProtectedFree (regardless of parameters) in between the free of Block X and the reuse, at a moment when there are no outstanding pointers to Block X on the stack or in registers of Thread T? If yes, Block X can be deallocated at this time. Consider the earliest possible time that Block X can be deallocated, taking into consideration the conclusion of both step 1 and step 3. In all cases continue with step 4.
- 4. Has a time been identified, either in step 1 or in step 3, when Block X could be deallocated? If not, STOP. MemoryProtection fully mitigates.
- After the earliest time that Thread T could deallocate Block X (as in step 1 or step 3), but prior to the reuse of Block X, can an attacker gain script execution on Thread T? If yes, STOP. MemoryProtection DOES NOT fully mitigate.
- After the earliest time that Thread T could deallocate Block X (as in step 1 or step 3), but prior to the reuse of Block X, can an attacker cause a time delay long enough to execute script on a separate thread? If yes, STOP. MemoryProtection DOES NOT fully mitigate.
- While not absolute, mitigation is nonetheless very good, because little opportunity remains for an attacker to manipulate the contents of Block X before it is reused.

Whenever the conclusion is that MemoryProtection DOES NOT fully mitigate, MemoryProtection is susceptible to memory pressuring techniques and should NOT be considered adequate mitigation, except where noted.

### Appendix B – Research Timeline

Date	Event
June 10 <sup>th</sup> , 2014	MS14-035 Isolated Heap Released
June 20 <sup>th</sup> , 2014	Isolated Heap Proof of Concept Created
July 8 <sup>th</sup> , 2014	MS14-037 MemoryProtection Released
July 21 <sup>st</sup> , 2014	MemoryProtection Proof of Concept Created
September 7 <sup>th</sup> , 2014	ASLR Bypass Proof of Concept Created
October 6 <sup>th</sup> , 2014	Bounty Submission sent to Microsoft
October 28 <sup>th</sup> , 2014	Follow-up Meeting with Microsoft
November 21th, 2014	Winner Notification
January, 2015	Charities Paid
February 5 <sup>th</sup> , 2015	Public Announcement
April 22 <sup>nd</sup> , 2015	Microsoft states "Does not meet bar for servicing"
June 19 <sup>th</sup> , 2015	Public Release at REcon